

DHR searchlights are the perfect solution for ensuring visible safety in dark and rough weather conditions. As a trusted family-run business with over 100 years of legacy in providing high quality marine lighting and signaling equipment, DHR takes pride in their products, suppliers and their customers.

The 320-series searchlight is the advanced replacement of the successful 300-series LED searchlight and successor of conventional 260-and 350-series models. Using the 'keep it stupid simple' approach, our product offers durability, user-friendliness and easy maintenance.

Discover the 320-series with two light source options: a standard COB LED or a high powered and in-house developed ceramic matrix LED, boasting it up to 20.000 lumens light output. Using this cutting-edge matrix LED, the searchlight will be FiFi-compliant, ensuring unmatched performance and safety. DHR illuminates your way forward with confidence and reliability.



Control panel PAN2019F

KEY FEATURES & BENEFITS:

- Light weight construction and robust design
- Glass silverplated mirror for superior optical performance
- Variable focus
- Easy installation and operation
- Maintanance friendly
- FiFi compliant (Only applies for 320RCP22)

Important: the is DHR320 also available as manual control (deck operated - DS)

APPLICATION:

Ideal for...

- Tug boats
- Fishing boats
- Pilot boats
- Ferries
- Crew transfer boats
- Dredging vessels

... and many more!

NAVIGATION LIGHTS SIGNALLING LIGHTS SEARCHLIGHTS AIR HORNS



DHR320RC-SERIES

REMOTE CONTROLLED SEARCHLIGHT

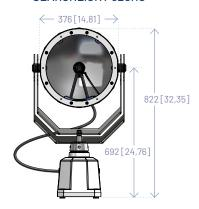
MODEL	320RCL22	320RCP22
ELECTRICAL		PERFORMANCE
Input voltage	115/230 VAC @ 50-60Hz	115/230 VAC @ 50-60Hz
Maximum power	150 W	250 W
Heating power	50 W	50 W
INSTALLATION		
Recommended cable	H07RN-F (Neoprene)	H07RN-F (Neoprene)
Cable diameter	Ø 6-12 mm	Ø 6-12 mm
LIGHT SOURCE		
Туре	COBLED	Ceramic Matrix LED ¹⁾
Operation lifetime	> 10.000 hrs	> 10.000 hrs
MOTION		
Horizontal pan	370°	370°
Vertical tilt	-40° up to +25°	-40° up to +25°
Max. speed horizontal	34°/sec	34°/sec
Max. speed vertical	3,2°/ sec	3,2°/ sec
MATERIALS		
Housing	Seawater resistant aluminium	Seawater resistant aluminium
Finish	RAL9016 powder coated 2)	RAL9016 powder coated 2)
Front glass	Fully tempered float glass	Fully tempered float glass
Seals and gaskets	Silicone, neoprene and PTFE	Silicone, neoprene and PTFE
OTHER		
Operating temperature	-40 °C up to +40 °C	-40 °C up to +40 °C
Ingress protection	IP66 c/w membrane vent	IP66 c/w membrane vent

DIMENSIONS



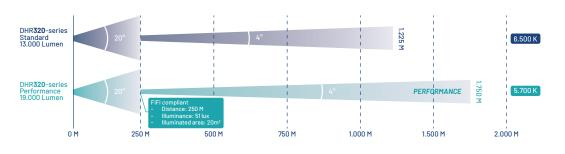
< 25 KG

SEARCHLIGHT 320RC

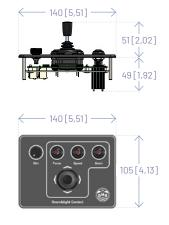




PERFORMANCE: LUMINOUS FLUX, INTENSITY, COLOUR & DISTANCE



CONTROL PANEL PAN2019F





 $^{^{1)}}$ DHR proprietary self-developed ceramic Matrix LED print

²⁾Custom colours available upon request